600AJ HC3 ARTICULATING HI-CAPACITY BOOM LIFT




Performance

Platform Height	60 ft
Horizontal Outreach	40 ft 6.9 in.
Up and Over Clearance	26 ft 6.4 in.
Swing	360 Degrees Cont
Platform Capacity	
600AJ HC3 - Restricted	750/1000 lb
600AJ HC3 - Unrestricted	660 lb
Platform Rotator	180 Degrees Hydr
Jib Range of Articulation	130 Degrees (+70,
Weight	
600AJ HC3	26,057 lb
Max. Ground Bearing Pressure	
600AJ HC3	96 psi
Drive Speed 4WD	4.25 mph
Gradeability 4WD	45%
Tilt Cut Out	5 Degrees
Axle Oscillation	8 in. 0.2 m
Turning Radius	
Inside	7 ft 6 in.
Outside	16 ft 11.3 in.

8.1 m tinuous 340/454 kg 300 kg raulic -60) 11,819 kg 6.75 kg/cm2 6.8 kph 2.15 m 5.17 m

18.3 m 12.37 m



Accessories & Options

- Platform: 36 x 72 in. (0.91 x 1.83 m)
- 36 x 96 in. (0.91 x 2.44 m)
- SkySense[™]
- Soft Touch System

* Provides indicator lights at platform and ground control consoles to show system distress, 5 degree tilt light, and foot switch status.

1. Includes Battery Blanket, Hydraulic Tank Heater, Block Heater.

2. Includes console cover, boom wipers and cylinder bellows.

Includes Arctic Hydraulic Hoses (Drive, Steer), Main Boom Cable, Extreme Cold Engine Oil, Fuel Conditioner, Engine Block Heater, Battery Blanket, Glow Plugs, Hydraulic Tank Heater, Oversized Footswitch And Arctic Hydraulic Oil.

Note: Some options may increase lead time, and some option combinations may not be available.

Additional accessories and options available via JLG Aftermarket.

Standard Specifications

Power Source

Dual Fuel Engine Ford MSG425	84 hp	62 kw	
Diesel Engine			
Deutz D2.9L4 Tier 4 Final	49 hp	36.4 kw	
Fuel Tank Capacity	30 gal.	113.6 L	
Hydraulic System			
Capacity	30.6 gal.	115.8 L	
Auxiliary Power	12V DC		

Tires

Standard

Standard Features

- Oscillating Axle
- 180 Degree Hydraulic Platform Rotator
- 110V-AC Receptacle in the Platform
- 5 Degree Tilt Alarm/Indicator Light
- Swing-Out Engine Tray
- 12V-DC Auxiliary Power
- Hourmeter
- Horn
- Control ADE[®] System
- Proportional Controls
- Gull-Wing Engine Hood

- Self-Closing Gate
- Accessory Packages: -- SkyPower®
- Arctic Package³

• Cold Weather Package¹

Hostile Environment Kit²

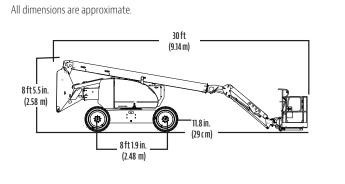
Flashing Amber Beacon

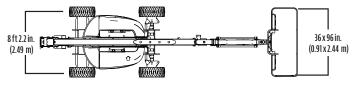
-- SkyWelder®

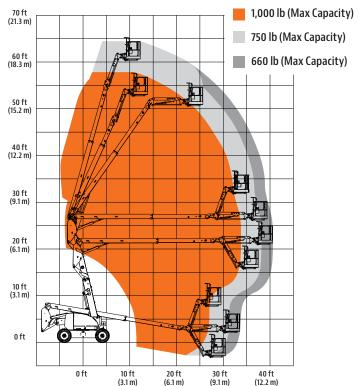
- IN355/55D-6.25 Foam Filled
 - LED Light Panel at Platform and Ground Control Consoles
 - Status Light Panel*
 - Lifting/Tie Down Lugs
 - All Motion Alarm
 - Glow Plugs (Diesel Engines)
 - Load Sensing System
 - SkyGuard SkyLine[™]
- Operator Tool Tray • 43.5 lb (19.7 kg) Propane Tank
- Fall Arrest Platform, Rear Entry:



Dimensions







Reach Diagram



JLG Industries, Inc.

1 JLG Drive McConnellsburg, PA 17233-9533 Telephone 717-485-5161 Toll-free in US 877-JLG-LIFT Fax 717-485-6417 www.jlg.com An Oshkosh Corporation Company

The JLG "1 & 5" Warranty

We provide coverage for one (1) full year, and cover all specified major structural components for five (5) years. Due to continuous product improvements, we reserve the right to make specification and/or equipment changes without prior notification. This machine meets or exceeds applicable ANSI and CSA requirements based on machine configuration as originally manufactured for intended applications. Please reference the serial number plate on the machine for additional information.

Part No.: 3131126 R0820 Printed in USA